HORIBA

Explore the future

Multi-Component Gas Analyzer VA-3000 Series

Rack-Mounted Sample Gas Conditioning Systems VS-3000 Series



CO 100, Oppm

CO₂ 15, 00 vo l%

5. 000vol%

Provides true VERSATILITY

From environmental monitoring to developing new energy sources and chemicals for the new era, gas analysis systems are faced with needs and challenges that have changed dramatically over time. Responding to these new needs, Horiba has developed the VA-3000, the versatile gas analyzer that's ready for the future. A single analyzer is now capable of measuring a wider selection of gas components utilizing many different types of sensor technology. Non-dispersive infrared (NDIR) modules are available to measure gases such as CO, CO₂, NO, N₂O, CH₄, SO₂ and others. A chemiluminescent sensor module may be included to measure NO or NOx with a standard converter. And four different types of sensor modules are available to measure O₂ – galvanic, paramagnetic, zirconium oxide or magnetopneumatic. Designed to be compact and lightweight, the VA-3000 may have up to three sensor modules installed in a single analyzer case. This unique feature means the VA-3000 can be used today for a broad range of applications including research and development or environmental pollution monitoring, where efficiency and space-saving are crucial.

>>> Use to measure the concentration of many different gases

A single VA/VS-3000 analyzer is capable of simultaneously measuring multiple gas components such as CO, CO2, O2, NOx, SO2, CH4, N2O and other gases. With the VS-3000 sampling system, the VA/VS-3000 will meet the needs of a diverse range of applications.

CO CO2 NOx SO2 CH4 C2H4 N2O O2 and others

CO

NOx SO2

>>> Many combinations of sensor modules are possible

Development of smaller sensor modules now makes it possible to install up to three sensor modules in a single unit. You can install three NDIR modules in a single case or substitute a chemiluminescent or oxygen module for any of the NDIR modules.

Wide selection of ranges and flexibility for many applications

The VA-3000 also features dynamic ranges up to 20x the base (first) range. And the dynamic range can be further expanded by installing multiple sensor modules for the same component gas in a single analyzer case.

Now a single unit can perform measurements over a wide range from ppm to 100 percent concentrations. With our diversified lineup of modules, you can always choose the optimum range for your application.

>>> High precision assured

The VA-3000 achieves repeatability of \pm 0.5% of F.S.R. (Full Scale Range), linearity of \pm 1.0% F.S.R., and drift of less than \pm 2.0% per week without requiring recalibration with a gas standard saving you money. For optimum precision, use the auto daily calibration feature, to virtually eliminate drift. Or specify the optional gas filled calibration cell that is used to routinely check and adjust the calibration of the NDIR modules without the need for external gas cylinders. With these features, high precision measurement is maintained throughout the entire measurement range.

>>> Standard RS-232C interface makes data collection easy and remote operation possible

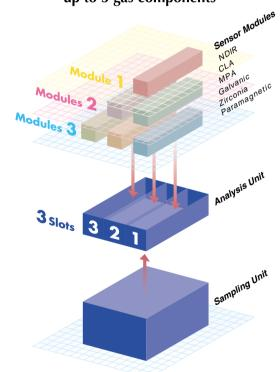
Analog outputs are also available for direct connection to control systems.

>>> HORIBA provides reliable gas analysis systems

As an expert on gas analysis systems, with a wealth of experience, Horiba can provide consulting services and/or appropriate hardware for pretreatment of even the most difficult sample gases.

3 in 1

One analyzer for measurement of up to 3 gas components



VA-3000 **(**((

Analysis Unit

Determines gas concentrations.



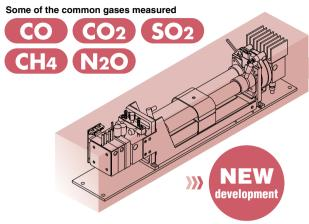
The VA-3000 and VS-3000 are UL/CSA approved. UL Code No. UL60101A-1 CSA Code No. C22.2 No.1010.1 TÜV Pending

>>> VS-3000

Sampling Unit

Conditions sample gases that contain particulates, water vapor or acids prior to analysis.

Innovative new analysis technology



Results in compact size and improved performance and reliability

New NDIR Sensor Module utilizing proprietary IR detector

NDIR Dual-beam Non-Dispersive Infrared Absorption Method

Able to measure many different gases accurately

As sample gas flows through the measurement cell, a beam of infrared energy (at a wavelength appropriate for the gas being measured) travels through the sample gas and strikes the infrared detector. The gas being measured absorbs infrared energy and reduces the energy reaching the IR detector. As a result the pressure of the gas in the first chamber of the detector is reduced causing gas to flow from this chamber to the other. This gas flow passes over the precision temperature sensor between the chambers and reduces the resistance value of the sensor element. Since the resistance value was previously calibrated relative to a specific gas concentration, the resistance value now measured can be displayed as a gas concentration reading for the sample gas. Horiba's MEMS technology allows Horiba to manufacture infrared (IR) temperature sensors that are very small yet very sensitive, highly reliable, and vibration-resistant. Since the IR sensors are very small, Horiba can manufacture small, compact and lightweight sensor modules that have the same sensitivity and performance as the previous larger gas analyzer optical benches. This feature allows three analysis modules to fit into a single 19-inch rack case.

■ Newly developed pneumatic NDIR detector and patented chopper provide a number of new benefits



[Reduction of warm-up time]

The warm-up time required for the NDIR analysis module to reach full stability and performance has been substantially reduced to about 10 minutes (conventional NDIR analyzers need an hour or longer)

Measurement is now possible within minutes



[Compact and light weight modules]

The small size and weight of each sensor module allows up to three to be installed in a single 19-inch rack mount case without sacrificing performance.

Now more instruments can be installed in less space.



Wirtually immune to vibration

The proprietary Horiba IR flow sensor in the VA-3000 series NDIR modules is not affected by external vibration because there are no moving parts in the detector. This allows stable and reliable measurement in a wide variety of locations and environments as well as mobile applications.



[Reliable noise free chopper]

The VA-3000 series incorporates Horiba's patented axis-less chopper motor to maintain stable rotation. This assures that infrared energy passes through the measurement and reference cells precisely all the time. The chopper motor design virtually eliminates noise and extends the lifetime of the module significantly.

3 modules in 1 case-Compact analyzer creates new measurement possibilities



Three modules can be easily installed in a 19-inch rack case

Both the analysis unit and the sampling unit can be mounted in a standard 19-inch rack

Up to three components can be simultaneously measured in a single analyzer unit. A broader range of gases can be measured in a smaller



Small size makes the VA/VS-3000 ideal for bench top use

Thanks to the small size, the VA/VS-3000 series analyzer and sampling conditioning system is ideal for use on a bench top in a crowded R&D lab.

Multiple ranges of the same gas are possible

Up to three of the same sensor modules (NDIR) can be installed in a single analyzer case. This expands the dynamic range that can be used to



■ Wide measurement ranges are provided for each module.

			•					
Measurement method	Component	Standard		Zero and span drift	Repeatability	Example of ranges (See Notes below)		
		Minimum range	Maximum range	Zeio and span dint	переатаршту	Example of fariges (See Notes below)		
NDIR	CO	0-200 ppm	0-100 vol%	±2.0% full scale per week	±0.5% of full scale	0-100/200/500/1000 ppm (CO ₂ , N ₂ O)		
	CO ₂	0-100 ppm	0-100 vol%	±2.0% full scale per week	±0.5% of full scale	0-200/500/1000/2000 ppm (CO, CH4, SO ₂)		
	N ₂ O	0-100 ppm	0-5000 ppm	±2.0% full scale per week	$\pm 0.5\%$ of full scale	0-1000/2000/5000 ppm/1 vol% (CO, CO ₂ , CH ₄ , SO ₂) 0-5/10/20/25 vol% (CO, CO ₂ , CH ₄) 0-10/20/50/100 vol% (CO, CO ₂ , CH ₄)		
	CH ₄	0-200 ppm	0-100 vol%	±2.0% full scale per week	±0.5% of full scale			
	SO ₂	0-200 ppm	0-10 vol%	±2.0% full scale per week	±0.5% of full scale			
CLA	NOx	0-20 ppm	0-5000 ppm	±2.0% full scale per week	±0.5% of full scale (±1.0 % for 0-100 ppm)	0-20/50/100/200/500/1000/2000 ppm 0-50/100/200/500/1000/2000/5000 ppm		
MPA	O ₂	0-5 vol%	0-100 vol%	±2.0% full scale per week	±0.5% of full scale	0-5/10/25 vol% 0-10/20/50 vol%		
Galvanic	O ₂	0-5 vol%	0-25 vol%	±1.0% full scale per day	±0.5% of full scale	0-5/10/25 vol%		
Zilconia	O ₂	0-5 vol%	0-25 vol%	±2.0% full scale per week	±0.5% of full scale	0-5/10/25 vol%		
Paramagnetic	O 2	0-5 vol%	0-25 vol%	+1.0% full scale per week	+0.5% of full scale	0-5/10/25 vol%		

Note 1: Select the lowest range and maximum range ratio within the above concentration ranges according to the following conditions. [NDIR] 4 ranges with a maximum ratio between the lowest and highest range (range ratio) of 10x (or 20x as an option, although this may be limited by the cell length). [CLA] 8 ranges with a maximum range ratio of 10x (if the maximum range exceeds 2000ppm, the minimum range should be 50ppm or more).

[MPA] 4 ranges with a maximum range ratio of 5x; [Paramagnetic] 4 ranges with a maximum range ratio of 5x; [Paramagnetic] 4 ranges with a maximum range ratio of 5x; [Paramagnetic] 5 ranges with a maximum range ratio of 5x; [Paramagnetic] 4 ranges with a maximum range ratio of 5x; [Paramagnetic] 5 ranges with a maximum range ratio of 5x Note 2: Contact us if you require any ranges below the concentration ranges noted above. Note 3: Contact us if you require measurement of special gases such as NH3 or C2H4

CO 100. Oppm

CO₂ 15. **DO**vol%

02 5, 000vol%

Many combinations of diffrent sensor modules provides greater flexibility

The free combination of measurement modules utilizing different technologies to measure many different gases makes the VA-3000 series truly applicable to the diverse needs of gas analysis for process control, environmental monitoring or R&D testing. The available modules include non-dispersive infra-red (NDIR) sensors that utilize Horiba's proprietary NDIR detector to measure a wide variety of gases; a sensor module utilizing the proprietary interference free chemiluminescent (CLA) method allows low-concentrations of NO (or NOx using an NO2 converter) to be measured; and sensor modules utilizing four different measurement methods for oxygen (O2) are available.



The NOx analysis module uses the sensitive chemiluminescence method (CLA) which permits NOx measurements in a range as low as 0 –10 ppm.

The chemiluminescence analyzer has virtually zero Interference.

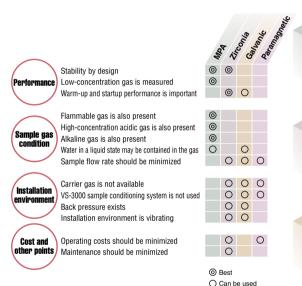
Horiba design technology and experience have virtually eliminated CO₂ quenching and water vopor Interference; operates at atmospheric pressure.

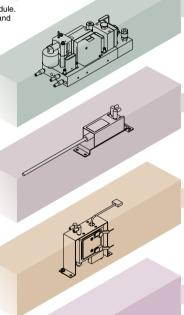
Measurment principle Chemiluminescence

>>> Virtually zero interference from CO2 and water vaper; very stable



Choose from four analysis methods for the oxygen analyzer module. Select the sensor module based on your specific requirements and sample gas conditions.





Measurment principle Magnetopneumatic

>>> Highly accurate and stable measurement unaffected by coexisting gases or external vibration

Measurment principle Zirconia

.....

>>>> Stable measurement unaffected by environmental conditioins

Measurment principle Galvanic

Stable measurement with a compact and lightweight sensor

Measurment principle Paramagnetic

Highly accurate and stable measurement without carrier gas

■ Easy operation from the front panel

A large liquid crystal panel and numeric keypad make it easier than ever to operate the VA-3000. Designed as an interactive system, basic operations are performed on the front panel. With the clear and sharp display, an operator can set parameters and check data on the display using easy push button operations.

MEAS	APR/06/2004	14:06:21
NO _x	18. 04 ppm	RANGE 25ppm
CO	181.6 ppm	RANGE 200ppm
02	O. OOvol%	RANGE 25vol%
	[CAL] [SET] [MON] [ALM]

Up to the three components can be measured simultaneously with a single analyzer.

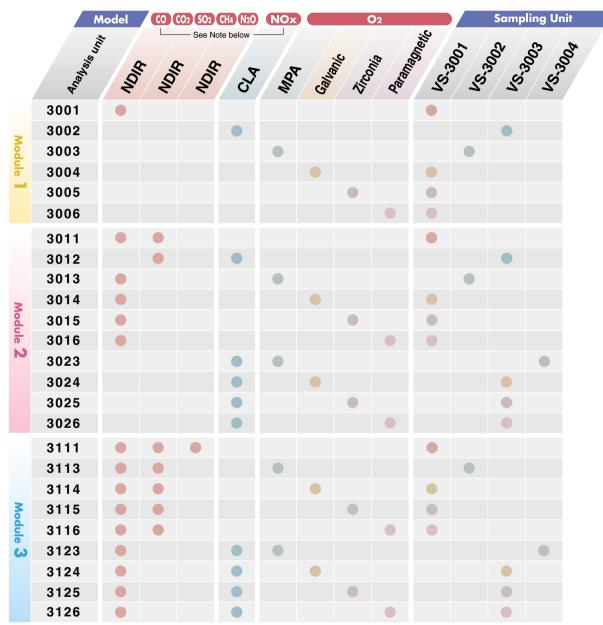
MEAS	APR/06/2004	14:12:12
CO ₂	180. O ppm	RANGE 200ppm
CO ₂	4000ppm	RANGE 5000ppm
CO ₂	O. 00vol%	RANGE 50vo I%
FOILE	[SET] IMONI [ALM	

Measure a wide range of the same gas using two sensor modules.

User	Set	
Measur Date/T CLA Se	e Range Set ime Set t	
Key Lo	ck	
LCD Co Delay	Communication Set ntrast Adjust Time Set isor Mode	

Setting measurement parameters is simple with a push of a button on the front panel.

■The free combination of modules and sampling units can satisfy diverse measurement needs.



Note: Modules to measure other gases are available.

■ VS-300X Standard Sampling Units

Four different sampling units are available in 19-inch rack mount cases to meet the requirements of the different combinations of modules. The basic sampling unit (VS-3001) provides the pumps, filters, thermo-electric cooler, flow-meters and other components required to clean, dry and regulate the flow of sample gas to the analyzer modules. Any of the four sampling units may be used with the NDIR modules; however, the CLA and MPA modules require additional components for proper operation. The sampling units for use with the CLA module include an NO2 converter and a pump, flow-meter and conditioning components to provide clean air to the ozone generator in the CLA module.

The sampling units for use with the MPA module include a pump, filter and buffer tank required to maintain a vacuum on the MPA detector chamber. Refer to the chart above to select the proper VS-300X unit to use with the VA-3000 instrument you have configured and refer to the schematics on page 8 for the flow diagrams for each sampling unit. If a user assembles their own sample system, the requirements for these instruments must be considered. Horiba also provides kits containing the additional components required to support the CLA and MPA modules.

CO 100, Oppm

CO₂ 15. OOyol%

5, 000 of X

Many Output and Communication Options are available. To Facilitate Data Collections and Remote Operation.

Analog Outputs:

Two Analog outputs for each component measured by the VA-3000 are available through a DB15 connector on the rear panel of the instrument. Each output may be set to either 4 to 20mA or 0 to 1Vdc non-isolated. If an O₂ measurement module is included in the instrument, separate outputs may be configured by the user for the raw and O₂ corrected values.

NOx

Discrete I/O options:

The optional VA-PIO-01 board provides 16 channels of digital inputs and 16 channels of digital outputs. The inputs require an external dry contact closure from the users control system (some commands require momentary closures) and the outputs are form C dry contacts rated 24V DC, 0.5A. The following functions are provided by the optional VA-PIO-01 circuit board via three DB25 connectors on the rear panel:

Analyzer Alarm:

Activated when diagnostic values monitored in each analyzer module are abnormal including module temperature, chopper motor failure and low sample flow-rate. The alarm activates when the temperature is outside the range of-10 to 70° C. When NDIR modules are installed, the alarm is active if the movement of the chopper motor becomes abnormal or stops. If the flow sensor option is installed, the alarm is active if the gas flow in sample or calibration mode is too low. All alarms are identified on the LCD display. See the operator manual for a complete list of alarm conditions for each analyzer module.

Calibration Alarm:

Active when a zero calibration exceeds +/-50% of the maximum full scale range or when a span value is less than 0.60 or greater than 1.30 times the initial span adjustment. Initial adjustments are the values recorded during the analyzer set-up by service personnel. Other conditions may also activate this alarm. Refer to the service manual for details.

In Calibration:

Active when the instrument is placed in the calibration mode either manually from the front panel or remotely via one of the instrument communication modes

Range Identification:

A combination of two or three contact outputs allows identification of up to four ranges and a third contact will identify up to eight ranges using BCD logic. There is one set of contacts for each analyzer module. Single range configuration is standard for all analyzer modules; additional ranges are optional.

Concentration Alarm:

The instrument software allows the user to set an alarm for the concentration measured on each channel. These may be set at a Low level or a High level.

Remote Range Change:

Allows the user to remotely select any of the configured ranges on the analyzer modules. Depending on the number of ranges, this function requires two or three contact inputs per analyzer module.

Output Hold:

Allows the user to request the instrument to hold the analog outputs at the current value when the instrument is put into calibration mode.

Zero Calibration Request:

Allows the user to remotely put the instrument into zero calibration mode.

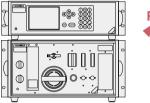
All modules zero simultaneously

Span Calibration Request:

Allows the user to remotely put the instrument into span calibration mode individually by module.

Serial communication function

Serial communication is available through two RS-232 serial ports with DB9 connectors on the rear panel. The first RS-232 port is configured to communicate using Horiba's generic communication protocol. The commands for the Horiba generic protocol are available for customer use on request. This port is used by Horiba service personnel to set-up and service the instrument. It also connects to the optional Horiba data collection software package. The second serial port can be easily converted to RS-485 and is available for data collection by customer-supplied software. This port communicates via the optional Modbus protocol.





Optional Horiba data collection software facilitates remote data management from your computer

The optional HORIBA data collection software allows you to transfer the data to your computer using the HORIBA protocol. The software is similar to an electronic strip chart recorder. The data is displayed in graphical form and saved as a CSV format file and accessed via standard spreadsheet software such as Microsoft Excel®





MODBUS and Ethernet Protcols optional

There are three methods of customer communication with the VA-3000:

- 1. Connect using the optional Horiba data collection software program.
- 2. Develop a program to communicate using the Horiba protocol.
- Connect using a customer supplied program which communicates using a Modbus protocol. The Modbus protocol in the VA-3000 is optional.

Ethernet (TCPIP) communication is available for the Modbus option. All Modbus functions are available through an optional Ethernet connection on the rear panel of the analyzer.

Wide Variety of Standard Features and Functions as well as Optional Features. Allow the VA-3000 to be Configured to Meet the Requirements of Any Application.

Standard functions configured prior to shipment include:

Output:

Select 0-1Vdc or 4-20 mA for each of two channels per module

Communication Ports:

One of two RS-232 may be changed to RS-485

Automatic Calibration:

Activate this function to allow the instrument to reset the zero and span calibrations when the instrument is manually or remotely put in the calibrate mode

Select Automatic Range Change:

Allows the user to set a point where the analyzer will automatically change from the measurement range it is currently on to the next highest or lowest range available in the analyzer module depending on whether the measured concentration is increasing or decreasing.

Select Negative Display:

Negative measurement value means you will never see any value on the screen less than 0.000.

Select O₂ Correction:

If an O₂ module is installed in the instrument case with other modules such as CO and NOx and if this function is activated, the measured values for CO and NOx will be corrected for dilution based on the measured O₂ concentration in accordance with US EPA procedures. The instrument will have analog and digital (if communication options are installed) outputs for both the raw CO and NOx values as measured and the corrected values.

Select the Concentration HOLD Function:

If this function is activated, when the instrument is put into the zero or span calibration mode, the concentration values indicated at the analog outputs and any digital outputs (if additional communications options are installed) will be held at the concentration value last measured before the instrument mode was changed.

Set Alarms for the Gas Concentration:

There are two alarm points that can be set for each analyzer module. These can be set to alarm at a Low (zero) and a High value, or at a High and a Higher value. The alarm will show on the instrument front panel screen and will transmit information via the RS-232 port and if the optional PIO board is installed, contact closures are also available.

Select Memory of Calibration and Alarm History:

The processor in the instrument stores the zero and span calibration coefficients for each module installed in the case for 15 days. This information can be displayed on the front panel to indicate if there is a significant trend in calibration shift that would indicate that there might be a problem with the analyzer module. The processor also stores the last 30 analyzer alarms that occurred for each module installed in the case. This information can be displayed on the front panel.

Alarms recorded include:

Zero/ Span Calibration alarm, Cell Temperature and Chopper alarm for NDIR, Detector Temperature alarm for CLD module.

Other Optional Features:

Calibration Gas Cuvette for NDIR Modules:

The calibration gas cuvette is a sealed cell with quartz windows on each end filled with a specific concentration of the gas that the analyzer module will measure. The gas concentration in the cell is selected to give a response equal to a span gas at approximately 80 to 90% of full-scale response on the primary analyzer range. When automatic calibration is initiated, the sample cell is filled with zero gas. This cell is then moved into the optical path of the infrared source and detector. This simulates flowing a span calibration gas into the sample cell and eliminates the need to calibrate the analyzer module with an external cylinder gas. This option is applicable only to NDIR analyzer modules measuring CO, CO₂, SO₂, NO and N₂O and must be installed when the analyzer is first purchased and the primary range established.

Atmospheric Pressure Correction:

The pressure compensation function corrects the output signal from the NDIR and MPA O_2 modules for changes in sensitivity caused by changes in the atmospheric pressure since the instrument was last calibrated with a cylinder calibration gas. Galvanic, PMA and Zirconia O_2 modules and the CLD module do not have pressure compensation. This option is useful if you desire the best possible accuracy over a period of time when you will not calibrate the instrument with cylinder gas.

Flow Rate Display:

A miniature mass flow meter is installed to monitor the flow rate of gas through the instrument. The flow rate is displayed on the front panel and if the flow rate deviates from a preset value an alarm will be displayed on the front panel and, if the VA-PIO-01 board or other communication options are installed, will be transmitted external to the instrument.

Stainless Steel Tubing with Swaglok Fittings

Stainless Steel Tubing and Swaglok Fittings can be provided as an option when the instrument is initially delivered. This option cannot be easily added at a later date. This option is not available for the CLD or O₂ analyzer modules at this time.

Separate Gas Inlet Fittings per Module:

In the standard instrument, gas flows to the three modules sequentially in series. As an option Horiba can make separate gas inlet connections for each module with a common exhaust; however, the software is designed so that all three modules will be in the zero calibration mode simultaneously and this cannot be changed. The span calibration may be done separately.

Gas Connections on the Front Panel:

The gas connections can be moved from the rear of the case to the front panel but if this is done then only two analyzer modules will fit into the standard VA-3000 case.

■Specifications

VA-3000 (a	analysis	Unit) Specific	ations						
Model			NDIR *1	CLA	Magnetopneumatic	Galvanic	Zirconia	Paramagnetic *2	
Performance		Range Ratio 10x	±1.0% of full scale	± 1.0% of full scale	Oxygen Analysis ±1.0% of full scale				
		Range Ratio > 10x 20x	±1.5% of full scale						
	Drift	Zero Span	±2.0% full scale per week		±2.0% full scale per week	±1.0% full scale per week	±2.0% full scale per week	±1.0% full scale per week	
	Response	From the inlet of analyzer (for measurement of single	T90 within 30 seconds T95 within 45 seconds		T90 within 30 seconds				
	time	component)			T95 within 45 seconds				
	Warm-up time		Approx. 20 minutes	Approx. 60 minutes	Approx. 60 minutes	Approx. 20 minutes	Approx. 40 minutes	Approx. 20 minutes	
Input/Output	Analog outputs		DC 0 to 1 V (Non-isolated output), or DC 4 to 20 mA (Non-isolated output); Two per modules						
	Serial communication		Two RS-232C ports; additional RS-485 port. And MODBUS or Ethernet Protcols are optional.						
Measuring	Flow rate		Approx. 0.5L/min						
gas condition	Sample condition		Temperature: Ambient temperature, Water: Saturated at 5 or less, Pressure: 490kPa, No dust, Corrosive, flammable, and explosive gases are not allowed						
	Gas connections		1/4 F NPT except exhaust is 1/4 tube; can be optionally installed on front panel; a single gas inlet is provided standard; the gas flows sequentially from one module to the next; as an option separate gas inlets an be provided for each module.						
	Gas Tubing		Teflon; 316 stainless steel optional						
Installation	Environm	ent conditions *3	Temperature: 0 to 40 ,	Relative humidity: 90% o	r less				
Power supply			AC 100 to 120 V or AC 200 to 240 V, 50/60Hz, (Voltage should be specified)						
Power consur	nption		Approx. 200VA for one NDIR module to 300VA for three modules						
Display			LCD 118.18 mm (W) x 89.38 (H), 320 dots (W) x 240 dots (H)						
Case Exterior dimensions Weight		19-inch panel mount (Standard)							
		430 mm (W) x 132 mm (H) x 550 mm (D)							
		Approx. 20kg (Approx. 44 lbs) for three modules in one analyzer unit							

```
Types of reducing gas: CO H2 THC
Allowable concentrations: CO <5000 ppm, H<sub>2</sub> <1000 ppm. When THC is included, CO + H<sub>2</sub> < H<sub>2</sub>O + O<sub>2</sub>.
Example 1: THC + CO + H2 < H2O + O2 1000 ppm 2000 ppm 1000 ppm 8000 ppm 1000 ppm 1000 ppm (acceptable)
Example 2: THC + CO + H2 < H2O + O2
5000 ppm 4000 ppm 1000 ppm 8000 ppm 1000 ppm (unacceptable)
```

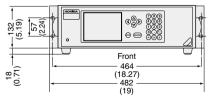
When reducing gases are present in the sample gas an oxidation reaction may take place in the sample resulting in degraded measurement accuracy.

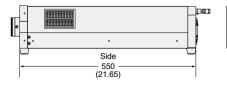
3 When using the NDIR carbon dioxide (CO₂) analyzer, assure that the background concentration of CO₂ in the operating environment is stable.

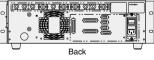
VS-3000 (sampling Unit) Specifications								
Model	VS-3001	VS-3002	VS-3003	VS-3004				
Application	For NDIR, Galvanic, Zirconia and PMA	For NDIR, Galvanic, Zirconia, MPA and PMA	For NDIR, Galvanic, Zirconia, PMA and CLA	For NDIR, Galvanic, Zirconia, PMA, MPA and CLA				
Form	19-inch panel mount	19-inch panel mount						
Sampling method	Sampling method 5 sampling							
Material of exhaust gas section	Stainless steel, PP, PVC, PVDF, PT	Stainless steel, PP, PVC, PVDF, PTFE, FKM, CR and Glass						
Sampling volume	1.5 to 5.0L/min							
Power supply	ly 100 - 120 V AC or 200 - 240 V AC, 50/60 Hz(specify voltage)							
Power consumption	Approx. 250 VA	Approx. 300 VA	Approx. 450 VA	Approx. 450 VA				
Dimensions	430 mm (W) x 221 mm (H) x 550 mm (D)							
Weight	Approx. 14 kg	Approx. 16 kg	Approx. 19 kg	Approx. 20 kg				
Sample handling	Sample inlet: 8/6 Teflon pipe joint, Sample outlet: 8/6 Hose end, Calibration gas inlet: Rc 1/8(6/4 Teflon pipe joint), Bypass outlet: 8/6 Hose end							
Sample gas condition	Explosive, combustible, or corrosive gases not permitted. SOs: 50ppm or less, NO2: 6ppm or less, Dust: 0.1mg/m³ or less, Temperature: ambient, Water vapor: saturation at 60 or less, Pressure: ±980kPa							

■ Dimensional Outlines Mounting brackets (e.g.,slide rails, rack mounting plates) are optional.

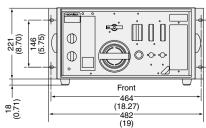
VA-3000 (Analyzer Unit)

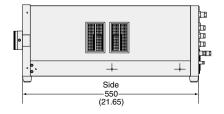


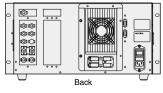




VS-3000 (Sampling Unit)



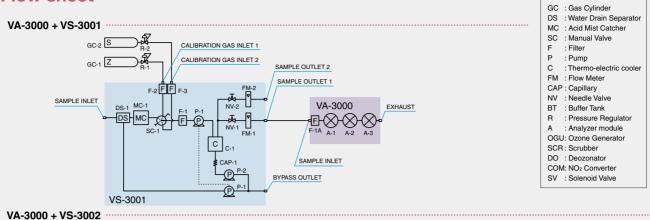




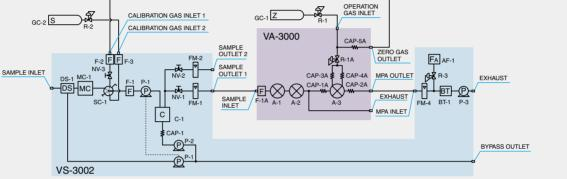
^{*1} When using the NDIR nitrous oxide (N=O) analyzer, an inline catalytic converter must be used if the sample gas contains more than 10 percent carbon monoxide (CO).
*2 When using the zirconia oxygen (O₂) analyzer and the sample gas contains reducing gases (carbon monoxide (CO), total hydrocarbons (THC), and/or hydrogen (H=)), to prevent rapid deterioration of the zirconia sensor, the coexisting oxygen and water vapor concentrations must exceed the total concentration of the reducing gases. The sample gas must meet this requirement. Reducing gas + H₂ × H₂O + O₂.

LEGEND

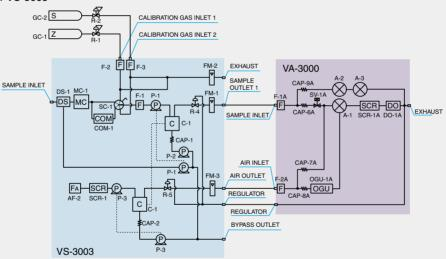
■ Flow sheet



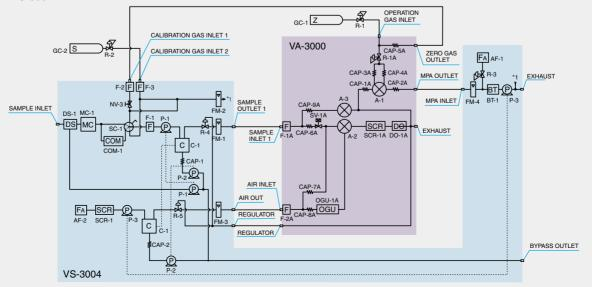
CALIBRATION GAS INLET 1 CALIBRATION GAS INLET 2



VA-3000 + VS-3003



VA-3000 + VS-3004



Horiba contributes to the preservation of the global environment through analysis and measuring technology.



Please read the operation manual before using this product to assure safe and proper handling of the product.

- The contents of this catalog are subject to change without prior notice, and without any subsequent liability to this company.
- The color of the actual products may differ from the color pictured in this catalog due to printing limitations.
- ●Copyright ©2004, HORIBA, Ltd. All rights Reserved.

http://www.horiba.com

● HORIBA, Ltd.
Head Office
Miyanohigashi, Kisshoin
Minami-ku, Kyoto, Japan
Phone: 81 (75) 313-8123
Fax: 81 (75) 321-5725

Tokyo Sales Office 1-7-8 Higashi-Kanda Chiyoda-ku, Tokyo, Japan Phone: 81 (3) 3861-8231 Fax: 81 (3) 3861-8259

● HORIBA INSTRUMENTS

Beijing Representative Office Suite 1409, Tower B, COFCO Plaza, No. 8, Jianguomennei Avenue, Beijing, China, 100005 Phone: 86 10-6522-7573 Fax: 86 10-6522-7582

Shanghai Representative Office
Unit F1 16F
Jiushi Fuxing Mansion,
No. 918, Huaihai Zhong Road,
Shanghai, China, 200020
Phone: 86 21-6415-3689/90
Fax: 86 21-6415-9746

●HORIBA KOREA Ltd.

●HORIBA INSTRUMEN Pte. LTD.

10 Ubi Crescent #05-11/12, Ubi Techpark Singapore 408564 Phone: 65 6745-8300 Fax: 65 6745-8155 112-6 Sogong-Dong Choong-ku, Seoul, Korea Phone: 82 (2) 753-7911 Fax: 82 (2) 756-4972

●HORIBA EUROPE GmbH ●HORIBA INSTRUMENTS
LIMITED

Kyoto Close

Head Office Hauptstrasse 108 D-65843 Sulzbach Germany Phone: 49 (6196) 6718-0 Fax: 49 (6196) 641198 ● HORIBA INSTRUMENTS INCORPORATED Irvine Facility 17671 Armstrong Avenue Irvine, CA 92614, U.S.A. Phone: 1 (949) 250-4811 Fax: 1 (949) 250-0924

Kaplanstrasse 5 A-3430 Tulin, Austria Phone: 43 (2272) 65225 Fax: 43 (2272) 65230

HORIBA CZECHIA HOHIBA CZECHIA Organizachi slozka Praha Petrohradska 13 CZ-101 00 Praha 10, Czech Republic Phone: 420 (2) 717-464-80 Fax: 420 (2) 717-470-64

Leichlingen Facility Julius-kronenberg Strasse D-42799 Leichlingen Germany Phone: 49 (2175) 8978-0 Fax: 49 (2175) 8978-50

HORIBA FRANCE Rue L. et A. Lumière Technoparc F-01630 St-Genis-Pouilly France Phone: 33 (4) 50-42-27-63 Fax: 33 (4) 50-42-07-74

●HORIBA GmbH

Bulletin:HRE-2854A

Kyoto Close Summerhouse Road Moulton Park, Northampton NN3 6FL, U.K. Phone: 44 (1604) 542500 Fax: 44 (1604) 542699